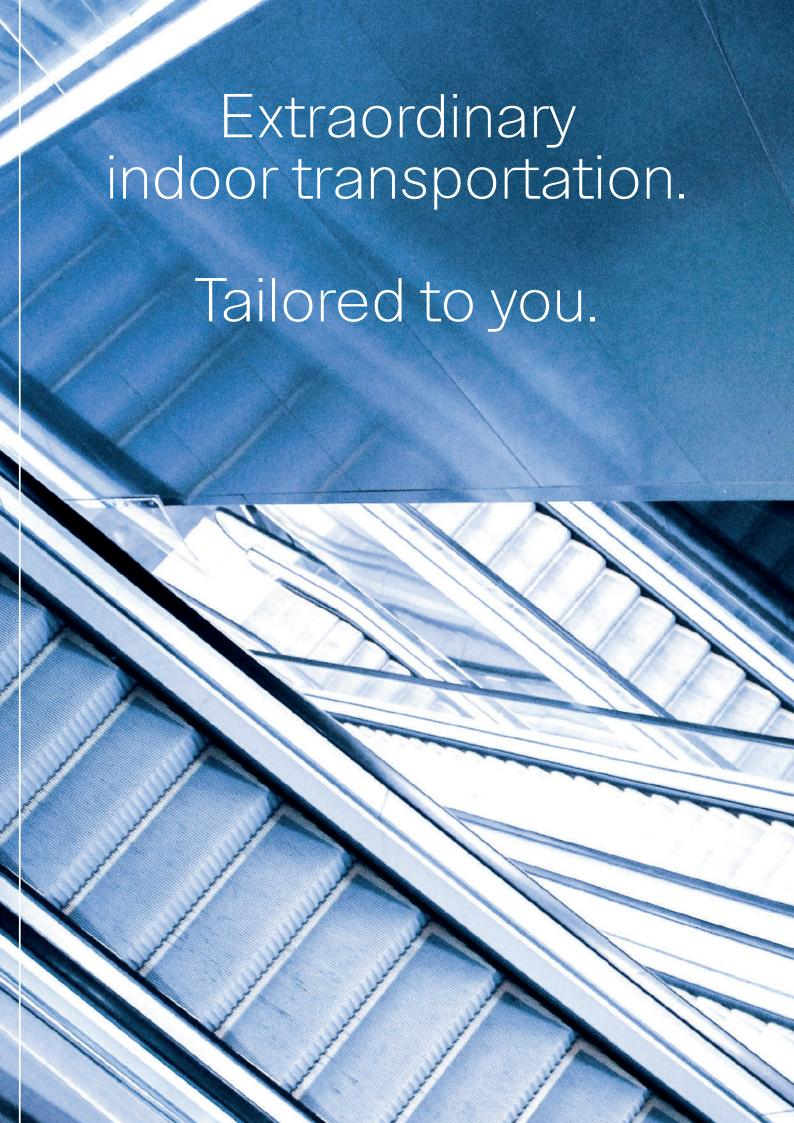




AUTHORIZED SHANGHAI MITSUBISHI ELEVATOR AGENT

VISIT US AT LIFTLINE.CO





Quality at every step.

This is how we make the journey memorable.

3 principles that guide our work.



Seamlessly. Easy.

You should never stress about indoor transport.

Better to make it a pause in itself. A moment to take in air, before the next thing on your agenda. Gather a bit of energy, while you get to where you need to be.



We are conscious about space.

We design our solutions, so they feel comfortable for the user, while the dimensions work with the rest of the building.



Fast between floors is just the beginning.

Of course you don't want it to take too long. For us, it is equally important that the elevator or escalator moves smoothly without any disturbances.

Smart technology connects today's cities like never before.

We have been at the forefront of that transformation for more than three decades.



Our track record.

Since 1985 our team has provided indoor transport solutions across 20 countries. Our clients span from private residences to corporate offices and large-scale public projects such as hospitals and universities.



We collaborate with a range of trusted partners

Shanghai Mitsubishi

Joint venture with Mitsubishi Electric Corporation (Japan). Elevator and escalator provider with the highest annual output and selling volume for a single factory in the world.

BKG

Manufacturer headquartered in Germany with 70 years of experience. Specialized in kitchen elevators and goods lifts.

Kollmorgen

Innovator within lift control systems since 1965.

Cibes

Pioneer when it comes to lift solutions that save space.

Boon Edam

Entrance system market leader.

What we deliver together

3500+

Number of units we maintain

1,2+
million
cumulative sales

565 m


the highest distance traveled by a Shanghai Mitsubishi elevator



20.5 m/s

The fastest elevator designed until now.

2h
maximum
intervention time for
any system service



Remarkable architecture. Supported by us.

We are here to make your vision come to life.

The skill set we bring to the table.

Listening comes first.

We spend time on understanding the project in full. Before the design process we visit the building site to make sure everything is in order and agree on suitable materials.

Our range of technology partners ensure that we can offer a transport solution that fits your space and needs.

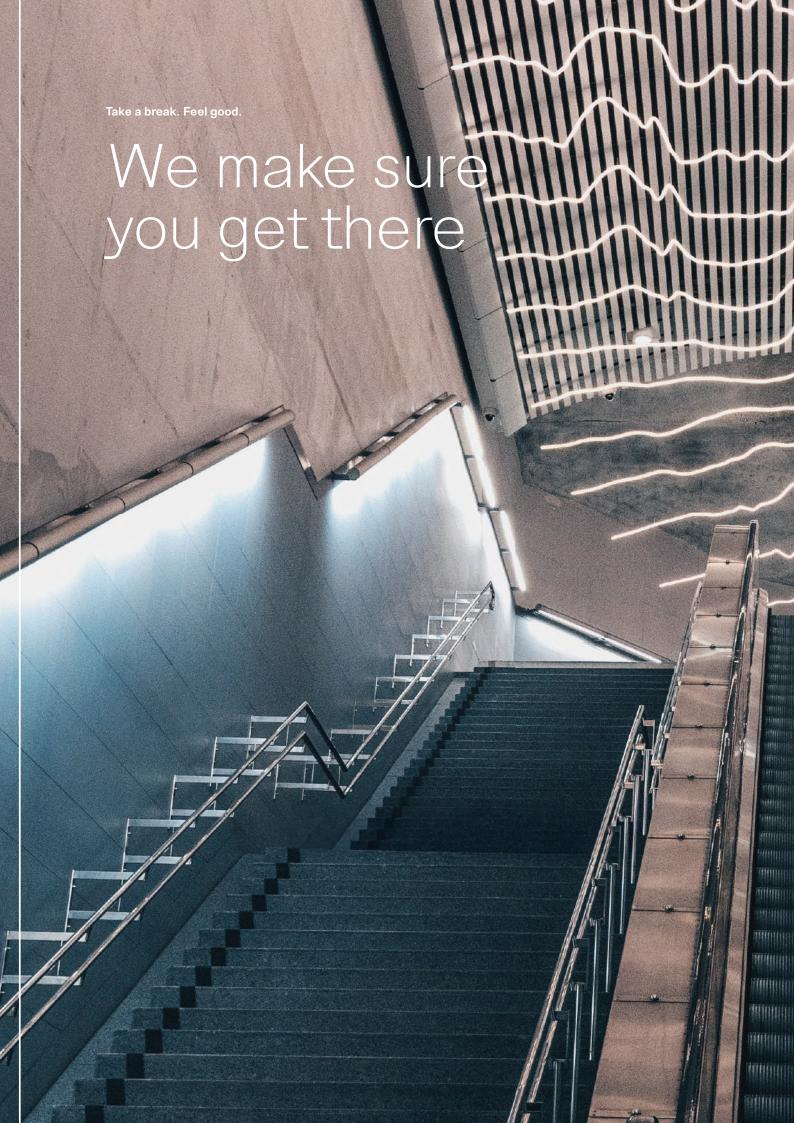
Finally, we complete a cycle of internal tests to ensure that the product meets the highest levels of safety & efficiency.


Data shapes the solution.

We design elevators and escalators based on data that covers the expected population flow in the building. A high number of users will require an overall system capacity high enough to reduce waiting time and ease traffic.

Upgrade vs. new installation.

Sometimes the smartest step is not a new installation. We consider the possibility of modernizing existing ones, if the equipment has a quality, where it makes sense to keep parts of it.







Reach our team of highly skilled engineers, designers & production specialists.


Everywhere, anytime.

We don't just make sure the solution works and hand it over. We inspect it regularly to guarantee an ideal user experience.

On top of following internationally recognised safety regulations we also train inhouse staff to maintain our equipment and to operate the installation.

Our solutions are made in accordance with the European standards:

EN8120/50, En81-21, EN81-20; EN81-1; Directive 2006/42/EC.



We are eager to listen & respond to your needs.

Please get in touch with our experts

MAIL INFO@LIFTLINE.CO

DIRECT +971 4 834 3504 MOBILE +971 52 107 9000

ADDRESS OFFICE 502

AL SHAFAR TOWER 1 TECOM, DUBAI - UAE

WEBSITE LIFTLINE.CO